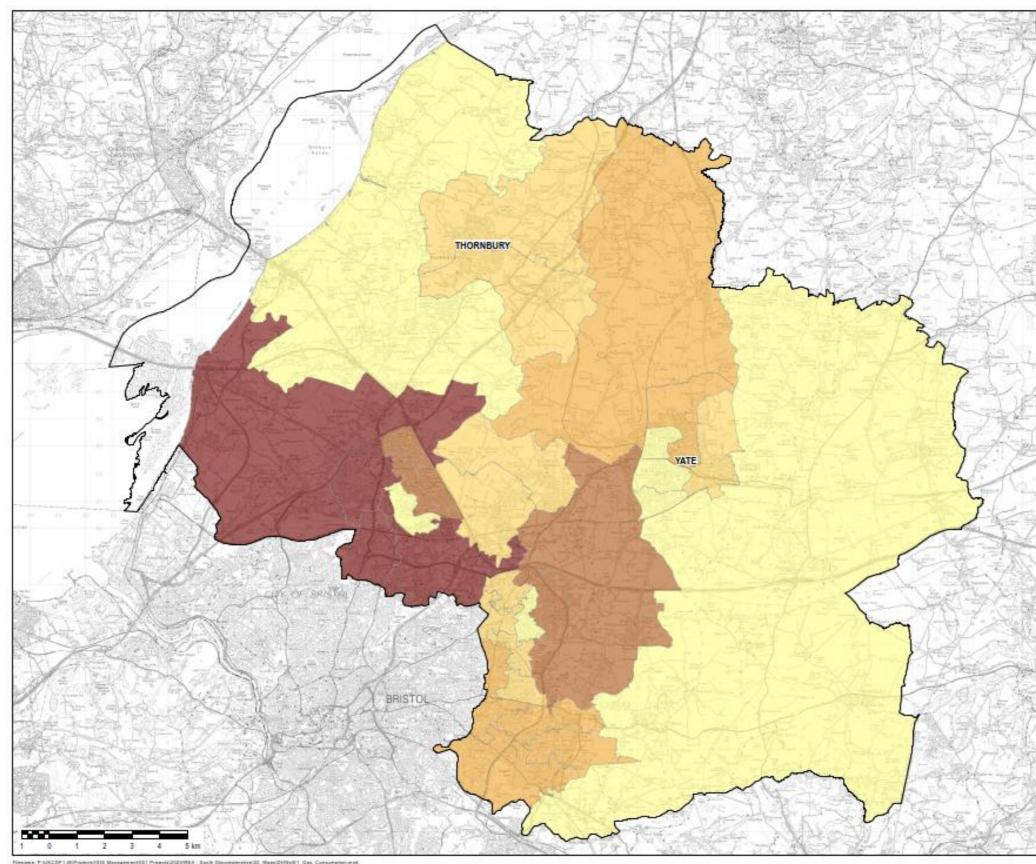
E1-SG: Indicative Heat Demand Based on Gas Consumption – Total Gas Consumption by MSOA in 2019 (MWh per Year)







1 Calleghan Square Cardif, CF10 SBT +44 (0)29 3567 4603 tel www.aecom.com

Project Title: RENEWABLE ENERGY RESOURCE ASSESSMENT STUDY (RERAS)

A.B.

South Gloucestershire

LEGEND

South Gloucesterative Boundary Total Gas Consumption by Middle layer Supe Output Areas in 2018 (MWb per Year) 24.427-54.389 34.365 - 44.273

44.273 - 58.63T 59.827 - T4.08T 74,807 - 188,314

Copyrigh

Contains Ordnance Survey data © Crown copyright and database right 2020 Ordnance Survey 0100031673

Contains public sector information Scensed under the Open Governm Licence v3.0.

AECOM Internal Project No:

60642451

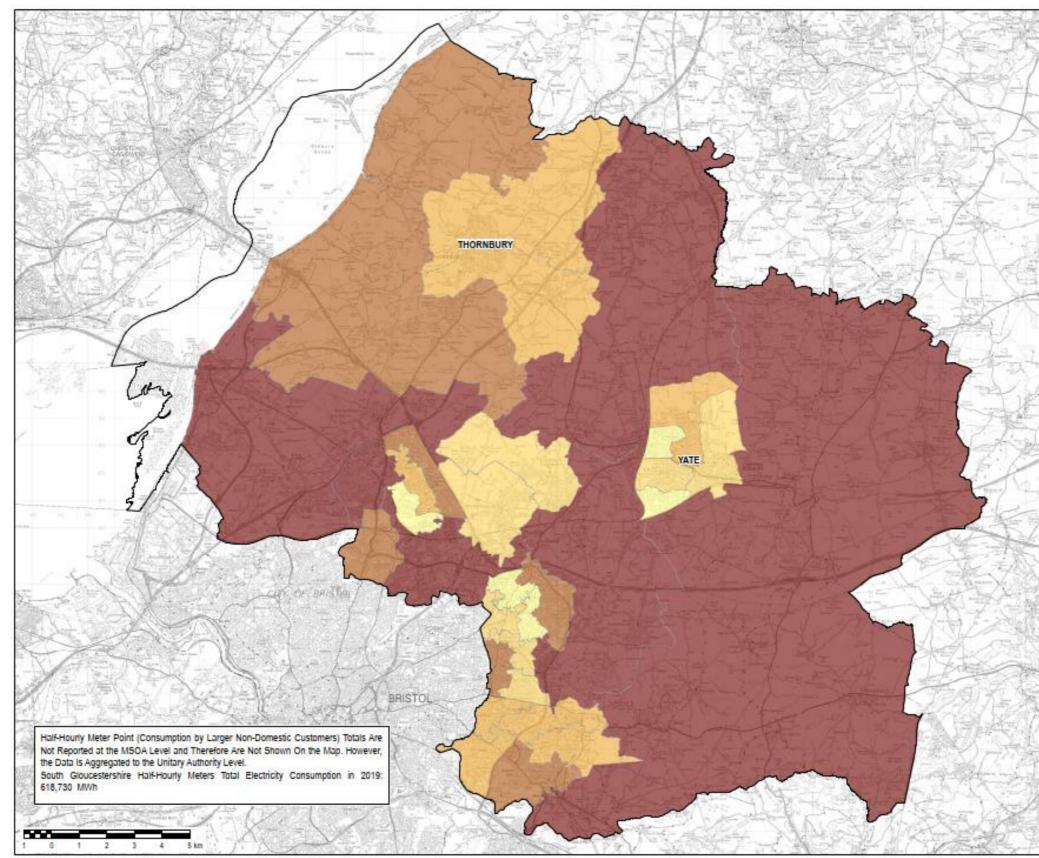
Drawing Title:

N

Indicative Heat Demand Based on Gas Consumption - Total Gas Consumption by Middle layer Super Output Areas in 2019 (MWh per Year) in South Gloucestershire Scale at A3: 1:110,000 Drawing No: FIGURE E1-SG 01 Drawn: Chk'd: App'd: Date:

PA RM 20/05/21 Cak

E2-SG: Total Electricity Consumption by MSOA in 2019 (MWh per Year)







AECOM Limited 1 Calleghan Square Cardift, CF10 SBT +44 (0)29 2067 4003 tel www.aecom.com

Project Title: RENEWABLE ENERGY RESOURCE ASSESSMENT STUDY (RERAS) Client:

4.1

South Gloucestershire

LEGEND

South Gloucestenative Soundary Total Glocificity Consumption by Widdle Jayer Super Dubpet Annue in 2018 (MAN per Year) 0177 - 11438 11439 - 14478

94078 - 17856 17056 - 20648 20643 - 34387

Copyright

Contains Ordnance Survey data @ Crown copyright and database right 2020 Ordnance Survey 0100031673

ordinance survey or usuare (a

Contains public sector information loansed under the Open Government Licence v3.0.

AECOM Internal Project No:

60642451

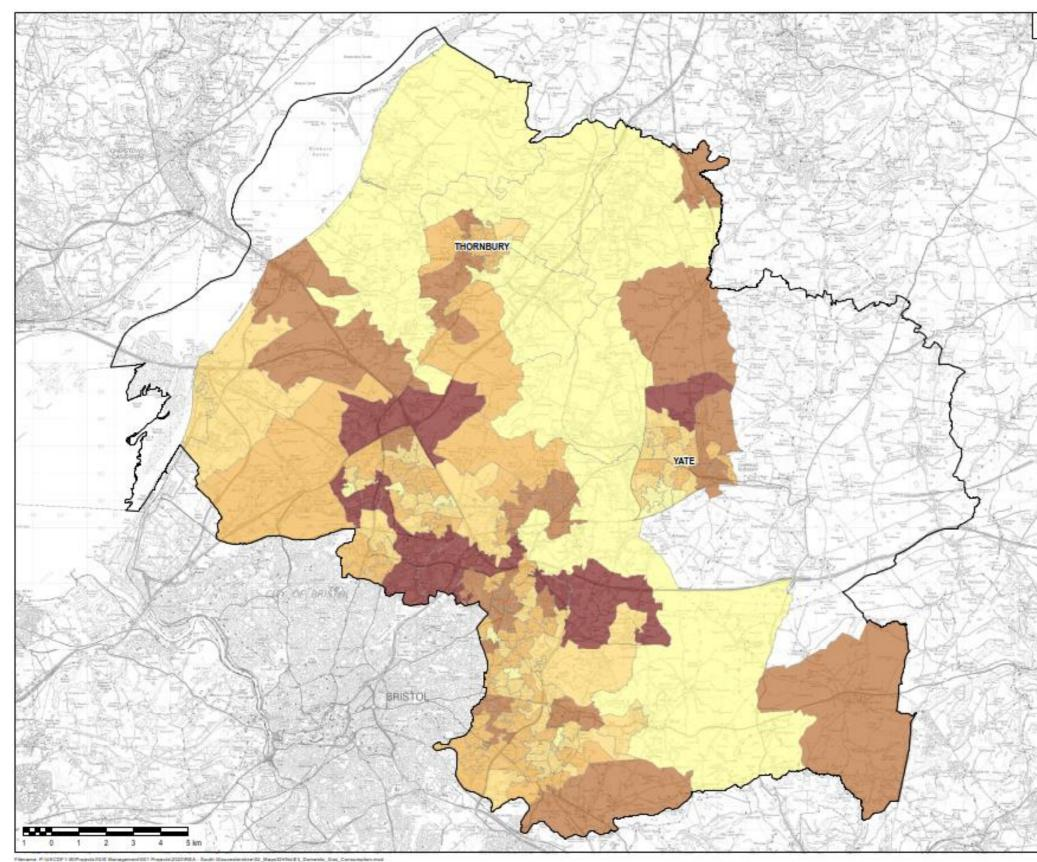
Drawing Title:

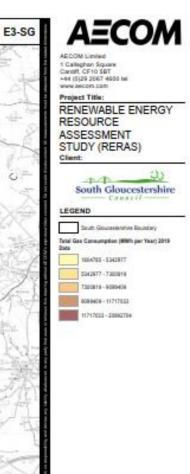
Total Electricity Consumption by Middle layer Super Output Areas in 2019 (MWh per Year) in South Gloucestershire

Scale at A3: 1.110,000

Drawing	01		
FIGURE E2-SG			
Drawn:	Chk'd:	App'd:	Date:
GM	PA	RM	20/05/21

E3-SG: Indicative Residential Heat Demand Gas Consumption in 2019 (MWh per Year)





Copyright

Contains Ordnance Survey data © Crown copyright and database right 2020 Ordnance Survey 0100031673 Contains public sector information

Icensed under the Open Government Licence v3.0.

AECOM Internal Project No: 60642451

Drawing Title:

A

Indicative Residential Heat Demand Gas Consumption Total Gas Consumption (MWh per Year) 2019 Data					
in South Gloucestershire Scale at A3: 1:110.000					
Drawing No: Rev:					
FIGURE E3-SG 01					
Drawn:	Chk'd:	App'd:	Date:		
GM	PA	RM	20/06/21		